#### TURLOCK POLICE DEPARTMENT



# MONTHLY REPORT APRIL

## STAFF UPDATE



TPD Tip Line • 668-5550 ext. 6780 • TPDtipline@turlock.ca.us

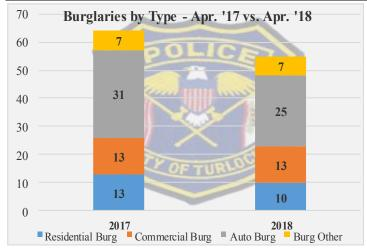


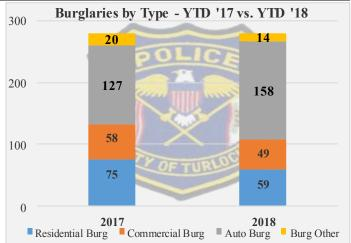
### **DEPARTMENT STATISTICS:**

Current information as of 5/8/18

TOP 3 CALLS FOR SERVICE								
Apr. 2017:	Apr. 2018:	% Chg.:	2017 YTD (JanApr.):	2018 YTD (JanApr.):	% Chg.:			
Suspicious Person (163)	Suspicious Person (146)	-10%	Suspicious Person (617)	Suspicious Person (613)	-1%			
Disturbance—Verbal (154)	Disturbance—Verbal (161)	+5%	Disturbance—Verbal (515)	Disturbance—Verbal (538)	+5%			
Disturbance—Other (107)	Disturbance—Other (132)	+23%	Disturbance—Other (469)	Disturbance—Other (450)	-4%			

BURGLARIES BY TYPE						
	Apr. 2017:	Apr. 2018:	<u>% Chg.:</u>	2017 YTD (JanApr.):	2018 YTD (JanApr.):	<u>% Chg.:</u>
Auto Burg.	31	25	-19%	127	158	+24%
Residential Burg.	13	10	-23%	75	59	-21%
Comm. Burg.	13	13	-	58	49	-16%
BurgOther	7	7	-	20	14	-30%





	ARRESTS	
<b>Apr. 2017:</b> 378	<b>Apr. 2018:</b> 314	<b>% Chg.:</b> -17%

	RESPONSE TIMES									
	April			YTD (JanApr.)				% Chg. in YTD		
	2	<u>017:</u>	20	)18:	<u>20</u> 1	<u> 17:</u>	20	18:	Calls Rec'd:	Response Time:
Priority 1	60	06:51	75	06:02	261	07:07	263	06:26	+1%	-10%
Priority 2	236	15:52	238	18:33	859	12:55	936	14:43	+9%	+14%
Priority 3	1,548	45:59	1,529	42:37	6,019	41:16	5,911	39:58	-2%	-3%
Priority 4	294	1:08:06	344	1:07:36	1,120	58:33	1,102	58:30	-2%	-0.1%

# TOP 3 CALLS FOR SERVICE FOR PATROL BY VOTING DISTRICT

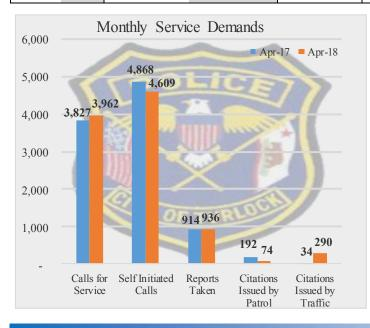
<u>District 1:</u> <u>District 2:</u> <u>District 3:</u> <u>District 4:</u>

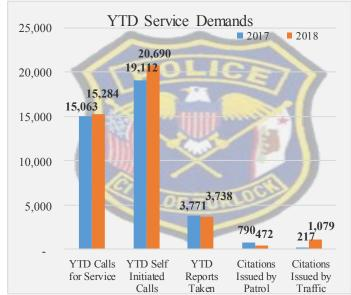
Unable to complete as this component requires a manual count. No staff available to complete this at this time.

### **SERVICE DEMANDS:**

CALLS EOD SEDVICE								
CALLS FOR SERVICE								
Ap	r.	2017 YTD	2018 YTD	TITTO A COL				
<u>'17:</u>	<u>'18:</u>	(JanApr.):	(JanApr.):	YTD % Chg.:				
3,827	3,962	15,063	15,284	+2%				
		REPORTS	STAKEN					
Ap	r.	2017 YTD	2018 YTD	1/mp 0/ CI				
<u>'17:</u>	<u>'18:</u>	(JanApr.):	(JanApr.):	YTD % Chg.:				
914	936	3,771	3,738	-1%				

SELF INITIATED								
Apr. <u>'17:</u>	Apr. <u>'18:</u>	2017 YTD (JanApr.):	2018 YTD (JanApr.):	YTD % Chg.:				
4,868	4,609	19,112	20,690	+8%				
	(	CITATIONS ISSU	JED					
Patrol Apr. '18	Traffic Unit Apr. '18	2017 YTD Dept. Total (JanApr.):	2018 YTD Dept. Total (JanApr.):	YTD % Chg.:				
74	290	1,007	1,551	+54%				





#### **SPECIAL DEPLOYMENT EFFORTS:**

- Coffee with the Chief, April 28, 2018—Chief Amirfar hosted another Coffee with the Chief event. This event is open to the community to come and address any questions or concerns they have about Turlock directly with the Chief of Police.
- 2. Every 15 Minutes, April 12, 2018—Police staff, along with TUSD and CHP coordinated the Every 15 Minutes event for Pitman High School seniors and juniors about the reality of drinking and driving.
- During the month of April, the Traffic Safety Unit completed the following operations as a requirement of the STEP grant: a driver enforcement overtime detail, two DUI saturation details and a general traffic enforcement overtime detail.
- In April, 12 Downtown Overtime Extra Patrol shifts were worked. Officers are allowed to sign-up to work non-mandatable overtime shifts to provide extra patrols, specifically to downtown and city parks to address City Ordinance issues, illegal nuisance behaviors, and other criminal violations.
- Daily, the Traffic Safety Unit patrols school areas during morning and afternoon traffic for extra traffic enforcement to ensure the safety of students.

### ANIMAL SERVICES & PET OF THE MONTH:

- During March, Animal Services Officers visited 326 residents for pet license enforcement.
- May Pet of the Month is "Max," a 2 year old Chihuahua mix, good with other dogs and children. See Animal Services presentation or Facebook page for more information.

#### **SOCIAL MEDIA EFFORTS:**

Current information as of 5/15/18

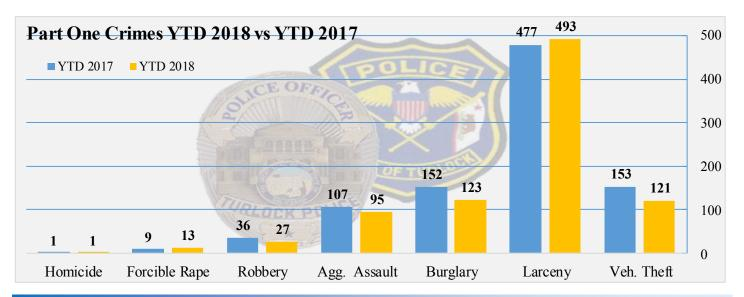
- 1. Public education through our social media pages is helping the Department communicate information to the public on a variety of topics including but not limited to:
  - Daily posts of Supervisor Patrol Logs Personal/Traffic Safety Tips
- Coffee with the Chief Events

- Crime Stoppers Posts
- Press Releases
- Police Department Recruitments
- City Recruitments
- 2. Department social media pages statistics (updated from March 2018 report):
  - Facebook—10,907 (+92 likes)
  - Twitter—5,885 followers (+40 followers)
  - Instagram—2,085 followers (+84 followers)

- YouTube—33 subscribers
- NextDoor—5,511 total members (+39 new members / 16% claimed households in Turlock)

2018	JAN	FEB	MAR	APR	2018 YTD Crime Rate	YTD 2017	YTD 2018	YTD % Diff. '18 vs '17
Homicide	0	0	0	1	0.01	1	1	0%
Forcible Rape	6	2	4	1	0.18	9	13	+44%
Robbery	5	11	7	4	0.37	36	27	-25%
Agg. Assault	21	25	18	31	1.30	107	95	-11%
Burglary	31	30	30	32	1.69	152	123	-19%
Larceny	126	128	123	116	6.76	477	493	+3%
Veh. Theft	42	20	25	34	1.66	153	121	-21%
TOTAL	231	216	207	219	11.98	935	873	-7%

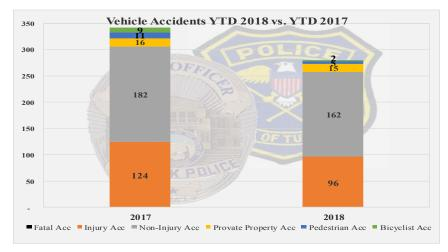
UCR 5 YEAR AVERAGE								
2018	YTD 2018	5 YR AVG. (YTD Jan-Apr.)	% Diff. 2018 vs 5 Yr Avg					
Homicide	1	0.6	+67%					
Forcible Rape	13	6	+117%					
Robbery	27	33.6	-20%					
Agg. Assault	95	92	+3%					
Burglary	123	183	-33%					
Larceny	493	539.2	-9%					
Veh. Theft	121	165.6	-27%					
TOTAL	873	1,020.2	-14%					



## TRAFFIC ACCIDENTS:

(\*Pending 0 Accident Reports)

	Population	Staff Level	Officers per Capita	Pedestrian Accidents	Bicyclist Accidents	Fatal Accidents	Injury Accidents	Non-Injury Accidents	Private Prop. Accidents	TOTAL ACC
Apr. 2017	72,796	78	1.07	3	3	0	32	47	1	80
Apr. 2018	72,796	78	1.07	1	1	1	23	36	2	62
% Chg.	-	-	-	-67%	-67%	+100%	-28%	-23%	+100%	-23%
2017 YTD (JanApr.)	72,796	78	1.07	11	9	0	124	182	16	322
2018 YTD (JanApr.)	72,796	78	1.07	5	2	1	96	162	15	274
% Chg.	-	-	-	-55%	-78%	+100%	-23%	-11%	-6%	-18%



PRIMARY TRAFFIC COLLISION FACTORS							
Apr. 2017:	Apr. 2018:						
Unsafe Lane Change (5)	Failure to Yield at Stop Sign (3)						
Failure to Yield Right-of-Way (5)							
Failure to Stop at Limit Line at Red Light (5)							

\*PCF's listed of only 3 or more